Model 7100A Accelerometer



+150°C IEPE Accelerometer Wide Bandwidth to 15kHz Hermetically Sealed Through Hole Mount

The Model 7100A is a high

performance IEPE accelerometer with an operating temperature range of -55°C to +150°C. The accelerometer is available in ±50 to ±500g ranges and provides a flat frequency response up to 15kHz. The model 7100A is hermetically sealed and features the popular through hole mount installation for use with standard mounting screws.

FEATURES

- ±50g to ±500g Dynamic Range
- Wide bandwidth up to 15kHz
- Through Hole Mount
- Hermetically Sealed
- Annular Shear Mode
- Isolated Mounting Surface
- Stable Temperature Response
- TEDS Option

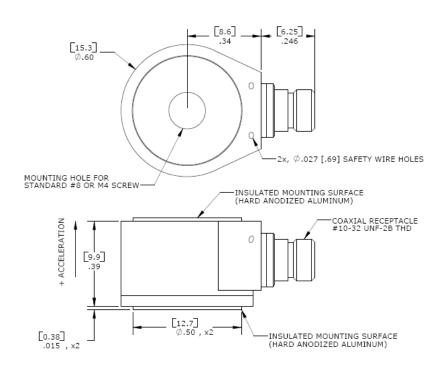
APPLICATIONS

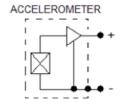
- Vibration & Shock Monitoring
- High Temp IEPE Applications
- Flight Testing
- Gearbox Vibration Monitoring
- High Frequency Applications
- HUMS





dimensions





Model 7100A Accelerometer



performance specifications

All values are typical at +24°C, 100Hz and 4mA excitation unless otherwise stated. Measurement Specialties reserves the right to update and change these specifications without notice. Standard product parameters are described in PSC-1003 for Plug & Play AC Accelerometers.

Parameters DYNAMIC Range (g) Sensitivity (mV/g) Frequency Response (Hz) Frequency Response (Hz) Natural Frequency (Hz) Non-Linearity (%FSO) Transverse Sensitivity (%) Shock Limit (g)	±50 100 1-5000 0.5-10000 33000 ±1 <5 5000	±500 10 1-7000 0.5-15000 43000 ±1 <5 5000	±10% ±5% ±1dB
ELECTRICAL Compliance Voltage (Vdc) Excitation Current (mA) Bias Voltage (Vdc) Bias Voltage (Vdc) Output Impedance (Ω) Full Scale Output Voltage (V)	18 to 30 2 to 20 8 to 12 6 to 14 <100 ±5	18 to 30 2 to 20 8 to 12 6 to 14 <100 ±5	Room Temperature -55 to +150°C
Residual Noise (g RMS) Discharge Time Constant (sec) Warm-Up Time (sec) Grounding	0.0001 0.8 to 1.2 2 Isolated from	0.00025 Mounting Surface	Broadband 1Hz to 10kHz
ENVIRONMENTAL Temperature Response (%) Operating Temperature (°C) Storage Temperature (°C) Humidity	See Typical Temperature Response Curve -55 to +150 -55 to +150 Hermetically Sealed		See Note 1 See Note 1
PHYSICAL Sensing Element Case Material Electrical Connector Weight (grams)	Ceramic (she Stainless Ste 10-32 Coaxia 11	el I Receptacle	

Mounting Torque 16 lb-in (1.8 N-m) ¹ Contact factory for +175°C temperature option.

Mounting

NIST Traceable Amplitude Calibration from 20Hz to ±1dB Frequency Response Limit Calibration supplied: CS-FREQ-0100

Supplied accessories: AC-D02787 1x #8-32 Mounting Screw (5/8 inch length)

Cable Assembly, 10-32 to 10-32 (XXX designates length in inches, 10ft standard) 310-XXX Optional accessories: 314-XXX Cable Assembly, 10-32 to BNC (XXX designates length in inches, 10ft standard)

AC-A03389 Triaxial Mounting Block

Through Hole (#8 or M4 cap screw)

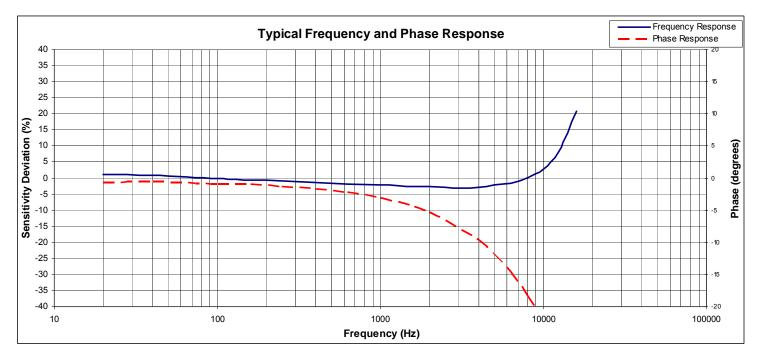
AC-A03388 Adhesive Mounting Adaptor AC-A03472 Magnetic Mounting Adaptor

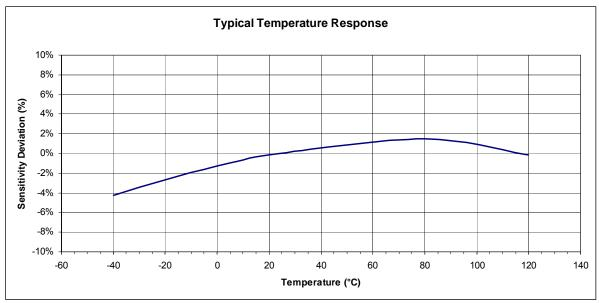
The information in this sheet has been carefully reviewed and is believed to be accurate; however, no responsibility is assumed for inaccuracies. Furthermore, this information does not convey to the purchaser of such devices any license under the patent rights to the manufacturer. Measurement Specialties, Inc. reserves the right to make changes without further notice to any product herein. Measurement Specialties, Inc. makes no warranty, representation or guarantee regarding the suitability of its product for any particular purpose, nor does Measurement Specialties, Inc. assume any liability arising out of the application or use of any product or circuit and specifically disclaims any and all liability, including without limitation consequential or incidental damages. Typical parameters can and do vary in different applications. All operating parameters must be validated for each customer application by customer's technical experts. Measurement Specialties, Inc. does not convey any license under its patent rights nor the rights of others.

Model 7100A Accelerometer



performance specifications





ordering info

PART NUMBERING Model Number+Range

7100AT-GGGG

I I____ Range (0050 is 50g)
I____ TEDS compliant to IEEE 1451.4 when 'T' option is included

Example: 7100A-0050

Model 7100A, 50g

北京汇润科贸有限公司

电话: +86 010 5601 8989

+86 010 5601 7979

传真: +86 010 5885 7266

邮箱: sales@aq315.com

http://www.aq315.com