Model 1210F Accelerometer



MEMS DC Response Durable Cable, Integral Relief Temperature Compensation Reliable Performance

The Model 1210F accelerometer is a small, compact uniaxial MEMS accelerometer designed for vehicle impact and road testing. Its mechanical overload stops provide high shock protection in rugged applications. Featuring ranges from 2g to 200g and frequency response to 2000 Hz, this sensor is easily mounted in hard to get places on vehicles under test.

FEATURES

- ±2g to ±200g Dynamic Range
- Environmentally Sealed
- -40°C to +100°C Operating Range
- Rugged Strain Relief
- Mechanical Overload Stops
- Gas Damping
- mV Output
- Bolt Mounted

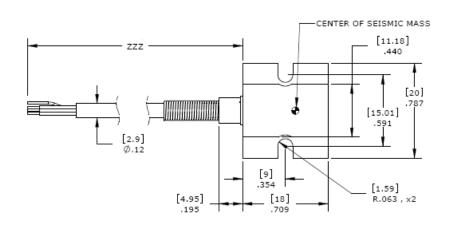
APPLICATIONS

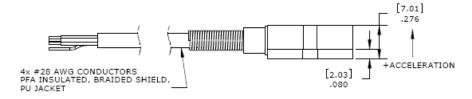
- Crash Testing
- Impact Testing
- Off-Road Testing
- Vehicle Testing

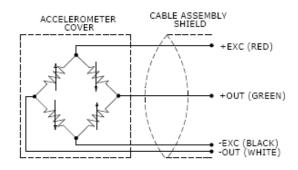




dimensions







Model 1210F Accelerometer



@50Vdc

Maximum

performance specifications

All values are typical at +24°C, 100Hz and 10Vdc excitation unless otherwise stated. Measurement Specialties reserves the right to update and change these specifications without notice. Standard product parameters are described in PSC-1004 for Plug & Play DC Accelerometers.

Parameters								
DYNAMIC								Notes
Range (g)	±2	±5	±10	±20	±50	±100	±200	
Sensitivity (mV/g) ¹	27	16	9	4.5	2	0.9	0.7	@10Vdc Excitation
Frequency Response (Hz)	0-100	0-200	0-300	0-400	0-800	0-1300	0-1500	±5%
Frequency Response (Hz)	0-200	0-300	0-400	0-500	0-1000	0-1500	0-1800	±1dB
Phase Response	0-50	0-60	0-70	0-100	0-300	0-500	0-500	<±5°
Natural Frequency (Hz)	700	800	1000	1500	4000	6000	7000	
Non-Linearity (%FSO)	±1	±1	±1	±1	±1	±1	±1	
Transverse Sensitivity (%)	<3	<3	<3	<3	<3	<3	<3	
Damping Ratio	0.7	0.7	0.7	0.7	0.6	0.6	0.5	
Shock Limit (g)	5000	5000	5000	5000	5000	5000	5000	

ELECTRICAL

Zero Acceleration Output (mV) ±40 Differential Excitation Voltage (Vdc) 2 to 10

Excitation Voltage (Vdc)2 to 10Input Resistance (Ω)2400-5000Output Resistance (Ω)2400-5000Insulation Resistance ($M\Omega$)>100Residual Noise (μ V RMS)10

Ground Isolation Isolated from Mounting Surface

ENVIRONMENTAL

 $\begin{array}{lll} \mbox{Thermal Zero Shift (\%FSO/^{\circ}C)} & \pm 0.05 \\ \mbox{Thermal Sensitivity Shift (\%/^{\circ}C)} & -0.20 \pm 0.05 \\ \mbox{Operating Temperature (^{\circ}C)} & -40 \ \mbox{to +100} \\ \mbox{Compensated Temperature (^{\circ}C)} & -20 \ \mbox{to +85} \\ \mbox{Storage Temperature (^{\circ}C)} & -40 \ \mbox{to +100} \\ \mbox{Humidity} & \mbox{Epoxy Sealed} \end{array}$

PHYSICAL

Case Material Anodized Aluminum

Cable PFA Insulated Leads, Braided Shield, Polyurethane Jacket

Weight (grams) 3.5

Mounting 2x #4 or M3 Screws Mounting Torque 4.0 lb-in (0.5 N-m)

AWG #28

Output is ratiometric to excitation voltage

Wiring color code: +Excitation = Red; -Excitation = Black; +Output = Green; -Output = White;

Calibration supplied: CS-FREQ-0100 NIST Traceable Amplitude Calibration from 20Hz to ±5% Frequency Response Limit

Supplied accessories: 2x #4-40 (1/4" length) Socket Head Cap Screw and Washer

Optional accessories: 101 Three Channel DC Signal Conditioner Amplifier

140 Auto-zero Inline Amplifier

The information in this sheet has been carefully reviewed and is believed to be accurate; however, no responsibility is assumed for inaccuracies. Furthermore, this information does not convey to the purchaser of such devices any license under the patent rights to the manufacturer. Measurement Specialties, Inc. reserves the right to make changes without further notice to any product herein. Measurement Specialties, Inc. makes no warranty, representation or guarantee regarding the suitability of its product for any particular purpose, nor does Measurement Specialties, Inc. assume any liability arising out of the application or use of any product or circuit and specifically disclaims any and all liability, including without limitation consequential or incidental damages. Typical parameters can and do vary in different applications. All operating parameters must be validated for each customer application by customer's technical experts. Measurement Specialties, Inc. does not convey any license under its patent rights nor the rights of others.

ordering info

PART NUMBERING Model Number+Range+Cable Length				
	北京汇润科贸有限公司			
1210F-XXXX-ZZZ I	电话: +86 010 5601 8989			
IRange (0050 is 50g)	+86 010 5601 7979			
Fuerrale: 4240F 00F0 2C0	传真: +86 010 5885 7266			
Example: 1210F-0050-360 Model 1210F. 50g. 360" (30ft) Cable	邮箱: <u>sales@aq315.com</u>			